

Design Suite


Analog, RF, Digital VHDL, Symbolic and Mixed Mode Circuit Analysis

SPICE, IBIS, S-parameter, VHDL, Verilog, Verilog-A, SystemC & MCU Models

Live Presentation Multimedia Parts Advanced Diagrams Virtual Instruments

Built-in Artificial Intelligence Tools

Integrated PCB Layout Design with 3D view

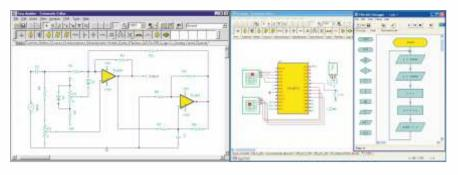





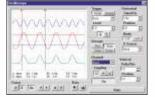


Design Suite

TINA Design Suite is a powerful yet affordable software package for analyzing, designing, and real time testing of analog, digital, VHDL, MCU, and mixed electronic circuits and their PCB layouts. You can also analyze SMPS, RF, communication, and optoelectronic circuits; generate and debug MCU code using the integrated flowchart tool; and test microcontroller applications in a mixed circuit environment. A unique feature of TINA is that you can bring your circuit to life with the optional USB controlled TINALab II hardware, which turns your computer into a powerful, multifunction T&M instrument. Electrical engineers will find TINA an easy to use, high performance tool, while educators will welcome its unique features for the training environment.










Now **Al tools** in **TINA** helps you create quizzes for any circuit. Just provide the circuit name for well-known ones, or add a title and description for less familiar circuits. Al analyzes your request and provides a detailed summary of your learning progress. Also **Al tools** offer a flexible, user-friendly interface for various engineering tasks, including circuit design, selecting, redesigning & simulating evaluation circuits from various manufactures, MCU code generation etc..





Enter circuits within minutes with TINA's easy to use schematic editor, or use the integrated logic, filter design, and finite state machine tools to create the schematic or generate VHDL code. Using the Live 3D Breadboard tool in TINA, you can automatically build and test your circuit on a life-like animated 3D virtual bread-board. Choose components from the large extendable library containing more than 20,000 manufacturer models, or create new TINA components from any Spice, VHDL or S-parameter models. Analyze your circuit using more than 20 different analysis modes or with 10 high tech virtual instruments. Present your results with sophisticated diagrams, on virtual instruments, or in TINA live interactive mode, where you can even run, test and debug microprocessor & microcontroller applications.



Create multilayer PCB layouts of your circuits by a single mouse click with automatically placed and routed components. All components in TINA are "PCB-ready" and have associated footprints which you can review and change on a component spreadsheet. You can also use TINA's unique 3D capability to view the physical parts already on the schematic diagram. TINA's fully integrated layout module has all the features you need for advanced PCB design, including powerful autoplacement & autorouting, manual and "follow-me" trace placement, tools for flexible PCB design, DRC, forward/back annotation, pin/gate swapping, keep-in/out areas, thermal relief, fanout, plane layers, Gerber file output, 3D view and much more.